Model 7204A Accelerometer







Internally Shielded HUMS Accelerometer 43kHz Resonant Frequency +130°C Operating Temperature Hermetically Sealed, Mil-Aero Qualified



The Model 7204A is a case isolated high temperature IEPE accelerometer with internal shielding. The accelerometer has a flat bandwidth up to greater than15kHz with a resonant frequency greater than 40kHz. The model 7204A is available in ±10 to ±500g ranges and has an operating temperature range up to +130°C. The unit is hermetically sealed and features the popular through hole mount installation for standard mounting screws. A three pin integral connector is featured as the electrical interface.

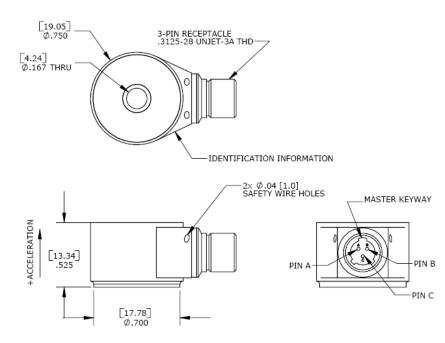
FEATURES

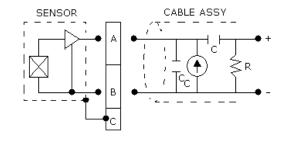
- ±10g to ±500g Dynamic Range
- Wide bandwidth up to 15kHz
- · Case Isolated, Internally Shielded
- Hermetically Sealed
- Annular Shear Mode
- Through Hole Mount
- Stable Temperature Response
- 3-Pin Connector

APPLICATIONS

- Health Usage Monitoring Systems
- Flight Testing
- Gearbox Vibration Monitoring
- High Frequency Applications
- Harsh Environments

dimensions





Model 7204A Accelerometer



Notes

 $\pm 5\%$ $\pm 1 dB^2$

Room Temperature

-55 to +130°C

See Note 1

See Note 1

performance specifications

All values are typical at +24°C, 80Hz and 4mA excitation unless otherwise stated. Measurement Specialties reserves the right to update and change these specifications without notice. Standard product parameters are described in PSC-1003 for Plug & Play AC Accelerometers.

DYNAMIC			
Range (g)	±10	±50	±500
Sensitivity (mV/g)	500	100	10
Frequency Response (Hz)	1-4000	1-5000	1-10000
Frequency Response (Hz)	0.6-8000	0.6-10000	0.6-20000
Natural Frequency (Hz)	25000	33000	44000
Non-Linearity (%FSO)	±1	±1	±1
Transverse Sensitivity (%)	<5	<5	<5
Shock Limit (g)	5000	5000	5000
Residual Noise (g RMS)	0.003	0.001	0.0025

ELECTRICAL

Warm-Up Time (sec)

Case Grounding Case Isolated, Internally Shielded

ENVIRONMENTAL

Temperature Response (%)

Operating Temperature (°C)

Storage Temperature (°C)

See Typical Temperature Response Curve

-55 to +130

-55 to +130

Humidity Hermetically Sealed

PHYSICAL

Sensing Element Ceramic (shear mode)
Case Material Stainless Steel
Electrical Connector 3-Pin Receptacle

Weight (grams) 23

Mounting Through Hole (#8 or M4 cap screw)

Mounting Torque 20 lb-in (2.3 N-m)

Calibration supplied: CS-FREQ-0100 NIST Traceable Amplitude Calibration from 20Hz to ±1dB Frequency Response Limit²

Supplied accessories: 1x #8-32 Mounting Screw (5/8 inch length)

Optional accessories: 312-XXX Cable Assembly (XXX designates length in inches, 10ft standard)

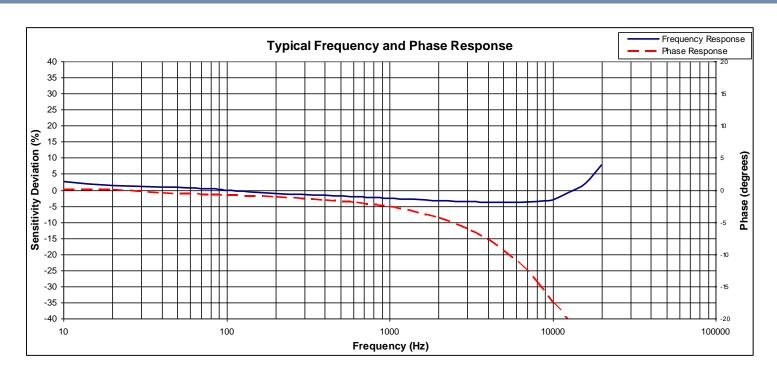
161A 4-Channel PE & IEPE Signal Conditioner

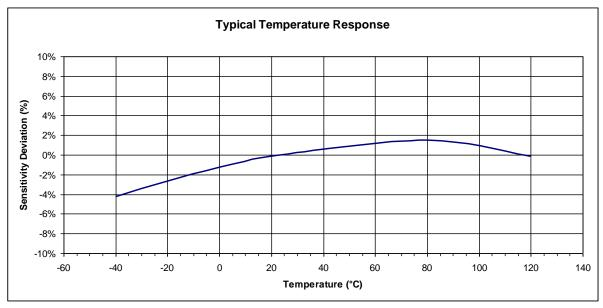
The information in this sheet has been carefully reviewed and is believed to be accurate; however, no responsibility is assumed for inaccuracies. Furthermore, this information does not convey to the purchaser of such devices any license under the patent rights to the manufacturer. Measurement Specialties, Inc. reserves the right to make changes without further notice to any product herein. Measurement Specialties, Inc. makes no warranty, representation or guarantee regarding the suitability of its product for any particular purpose, nor does Measurement Specialties, Inc. assume any liability arising out of the application or use of any product or circuit and specifically disclaims any and all liability, including without limitation consequential or incidental damages. Typical parameters can and do vary in different applications. All operating parameters must be validated for each customer application by customer's technical experts. Measurement Specialties, Inc. does not convey any license under its patent rights nor the rights of others.

¹ Contact factory for +150°C temperature option.



performance specifications





ordering info

PART NUMBERING Model Number+Range

7204A-GGGG Range (0500 is 500g)

Example: 7204A-0500

Model 7204A, 500g

北京赛斯维测控技术有限公司 北京市朝阳区望京西路48号

金隅国际D座302

电话: +86 010 8477 5646 传真: +86 010 5894 9029 邮箱: sales@sensorway.cn

http://www.sensorway.cn