

Triaxial Motorsport Accelerometer

Critically Gas Damped
Temperature Compensation
EMI/RFI Protection
Custom 8-Pole LP Filters

The Model 4203 is a triaxial motorsport accelerometer designed for harsh installations. The rugged, gas damped accelerometer is ideally tailored for motorsport applications and road vehicle testing. The model 4203 features an 8-pole low-pass filter to ensure no high frequency engine noise will leak into the passband. A heavy-duty shielded cable and an EMI/RFI module protects the accelerometer from the harsh operating environment. Available in ranges from ±6g to ±50g, the model 4203 will provide reliable measurements from -40°C to +125°C.

FEATURES

- 8-16 Vdc Excitation
- Ranges up to ±50 g's full scale
- Measures static & dynamic acceleration
- Over shock protection to ±5,000 g's
- Operating range from -40 to +125°C
- Built-in 8-pole low-pass filter
- EMI/RFI protection

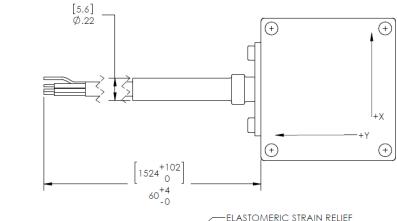
APPLICATIONS

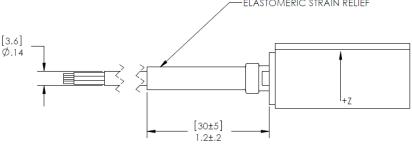
- Motorsport Racing
- Engine Testing
- Road Vehicle Testing
- Formula One
- Indy Racing League

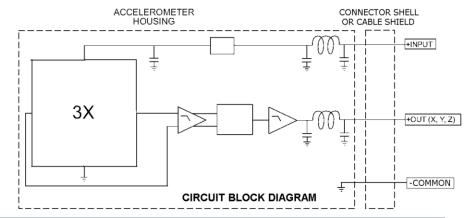




dimensions







Model 4203 Accelerometer



performance specifications

All values are typical at +24°C, 80Hz and 12Vdc excitation unless otherwise stated. Measurement Specialties reserves the right to update and change these specifications without notice. Standard product parameters are described in PSC-1004 for Plug & Play DC Accelerometers.

Parameters							
DYNAMIC							Notes
Range (g)	±6	±7.5	±10	±20	±30	±50	
Sensitivity (mV/g)	333	267	200	100	67	40	±10%
-3dB Cutoff Frequency (Hz)	100 ±15	100 ±15	100 ±15	100 ±15	100 ±15	100 ±15	See alternate options below
Rolloff Above Cutoff Frequency (dB/dec)	-160	-160	-160	-160	-160	-160	
Non-Linearity (%FSO)	±1.0	±1.0	±1.0	±1.0	±1.0	±1.0	
Transverse Sensitivity (%)	<3	<3	<3	<3	<3	<3	<1.5% Option
Damping Ratio	0.7	0.7	0.7	0.7	0.7	0.7	
Shock Limit (g)	5000	5000	5000	5000	5000	5000	
Resolution (mg RMS)	0.5	0.5	0.5	1.0	1.0	3.0	Passband
,							

ELECTRICAL

Zero Acceleration Output (V) 2.50 ± 0.10 Excitation Voltage (Vdc) 8 to 16 Excitation Current (mA) <30 Full Scale Output Voltage Swing (Vdc) 0.5 to 4.5 Output Resistance (Ω) <100 Insulation Resistance (MΩ) >100 <100

Turn On Time (msec) **Ground Isolation** Isolated from Mounting Surface

ENVIRONMENTAL

Thermal Zero Shift (%FSO/°C) +0.012 Thermal Sensitivity Shift (%/°C) ±0.020 Operating Temperature (°C) -40 to +125 Storage Temperature (°C) -40 to +125

Humidity Epoxy Encapsulated, IP65

PHYSICAL

Case Material **Anodized Aluminum**

Cable 5x #24 AWG Conductors, ETFE Insulated, Braided Shield, Crosslinked ETFE Jacket

Weight (grams) 60 (cable not included) Mounting 4x #4 or M3 Screws Mounting Torque 6 lb-in (0.7 N-m)

CS-LFREQ-0010 NIST Traceable Amplitude Calibration from 1Hz to 100Hz Calibration supplied:

北京市朝阳区望京西路48号

金隅国际D座302

Single-ended

@100Vdc

Optional accessories: 121 3-Channel Precision Low Noise DC Amplifier 电话: +86 010 8477 5646

> 传真: +86 010 5894 9029 邮箱: sales@sensorway.cn

北京赛斯维测控技术有限公司

http://www.sensorway.cn

The information in this sheet has been carefully reviewed and is believed to be accurate; however, no responsibility is assumed for inaccuracies. Furthermore, this information does not convey to the purchaser of such devices any license under the patent rights to the manufacturer. Measurement Specialties, Inc. reserves the right to make changes without further notice to any product herein. Measurement Specialties, Inc. makes no warranty, representation or guarantee regarding the suitability of its product for any particular purpose, nor does Measurement Specialties, Inc. assume any liability arising out of the application or use of any product or circuit and specifically disclaims any and all liability, including without limitation consequential or incidental damages. Typical parameters can and do vary in different applications. All operating parameters must be validated for each customer application by customer's technical experts. Measurement Specialties, Inc. does not convey any license under its patent rights nor the rights of others

ordering info

PART NUMBERING Model Number+Range+Filter Option

4203- <u>XX-YY-ZZ-WW</u> -C	Dash Number	Filter Cutoff Frequency
	-A1	60 Hz
I IFilter Option (A1 Standard)	-A2	40 Hz
IRange (06-06-10 is ±6g-X, ±6g-Y, ±10g-Z)	-A4	47 Hz
	-A5	80 Hz
Example: 4203-06-06-10-A1-C	-A6	50 Hz
Model 4203, 6g X-axis, 6g Y-axis, 10g Z-axis, 60Hz Low-pass Filter	-A7	100 Hz

Е