



- Range from 0-2 to 0-200N [0-0.4 to 0-40 lbf]
- Compression
- High Stiffness
- Integrated Spherical Load Button
- Easy Installation with Threaded M5 Male Base
- For Static and Dynamic Applications
- Important Overload Capacity

DESCRIPTION

The miniature size and lightweight of the **XFC205R** facilitates testing where these conditions are necessary. Unlike sensors with flat force application surfaces, the **XFC205R** incorporates a spherical load button resulting in more precise measurements. Its high stiffness, for the size and measurement ranges, allows measurements in dynamic applications. A strain relief spring strengthens the cable output. The sensing element is fitted with a fully temperature compensated Wheatstone bridge equipped with high stability micro-machined silicon strain gages. With a threaded M5 male base, the **XFC205R** is easily installed in industrial or OEM applications.

With many years of experience as a designer and manufacturer of sensors, Measurement Specialties, Inc. often works with customers to design or customize sensors for specific uses and testing environments.

To meet your needs we also offer complete turnkey systems. The matched components (sensor, power, amplifier and digital display) are formatted, calibrated and ready for immediate use.

FEATURES

- Easy Installation with Threaded M5 Male Base
- Other thread and design on request
- Integrated Spherical Load Button
- High stability
- Higher IP rating on request

APPLICATIONS

- Process control equipment
- Press-fit machinery
- Robotics and effectors
- Laboratory
- Fibre Optical component assembly

STANDARD RANGES

F.S. Ranges in N	2 - 5	10 - 20 - 50	100 - 200
F.S. Ranges in lbf	0.4 - 1	2 - 4 - 10	20 - 40
Stiffness in N/m	3.7x10 ⁵ to 1.4x10 ⁶	6.1x10 ⁶ to 6.6x10 ⁷	1.1x10 ⁸ to 3.2x10 ⁸
Stiffness in lbf/ft	2.5x10 ⁴ to 9.6x10 ⁴	4.2x10 ⁵ to 4.5x10 ⁵	7.5x10 ⁶ to 2.2x10 ⁷
Material	Aluminum		Stainless Steel



PERFORMANCE SPECIFICATIONS

All values are typical at temperature 20±10 C

PARAMETERS		
Operating Temperature Range (OTR)	-40 to 120° C [-40 to 248° F]	
Compensated Temperature Range (CTR)	0 to 60° C [32 to 140° F]	
Zero Shift in CTR	<2% F.S. / 50° C [/100° F]	
Sensitivity Shift in CTR	<2% of reading / 50° C [/100° F]	
Range (F.S.)	0-2 N to 0-200 N [0-0.4 lbf to 0-40 lbf]	
Over-Range		
Without Damage	3 to 4 x F.S.	
Without Destruction	5 to 6 x F.S.	
Accuracy		
Linearity	≤±0.5% F.S.	
Hysteresis	≤±0.5% F.S.	

Electrical Characteristics

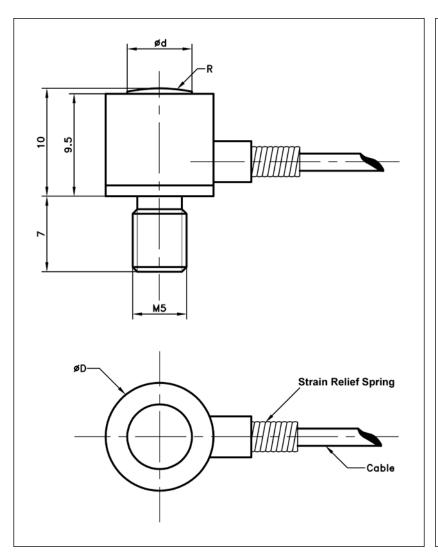
Model	XFC205R
Supply Voltage	10Vdc
F.S. Output	100 mV
Zero Offset	<±10 mV
Input Impedance/Consumption	1000 to 3000Ω
Output Impedance	500 to 1000Ω
Insulation under 50Vdc	≥100MΩ

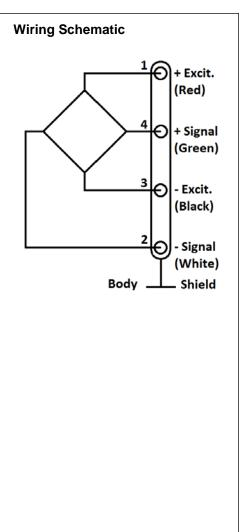
Notes

- 1. Electrical Termination: Cable: Shielded cable with 4 wires (AWG36), standard length 2 m [6.5 ft] with strain relief spring
- 2. Material: Body in stainless steel or aluminum alloy
- 3. Protection Index: IP50
- 4. CE conformance according to EN 61010-1, EN 50081-1, EN 50082-1



DIMENSIONS & WIRING SCHEMATIC (IN METRIC AND IMPERIAL)





Dimensions in mm [inch]

F.S. Ranges in N [in lbf]	2 - 5 [0.4 - 1]	10 - 20 - 50 [2 - 4 - 10]	100 - 200 [20 - 40]	
Diameter D		10 [0.39]		
Diameter d	3 [0.12]	5 [0.20]		
Material	Aluminum	Aluminum	Stainless steel	
Stiffness in lbf/ft	2.5x10 ⁴ to 9.6x10 ⁴	4.2x10 ⁵ to 4.5x10 ⁶	7.5x10 ⁶ to 2.2x10 ⁷	
Over-range w/o damage	x4	x4	x3	
Over-range w/o destruction	х6	х6	x6	

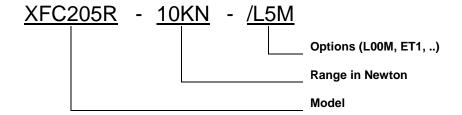




OPTIONS

ET1	: CTR -20 to 100° C [-4 to 212° F]	
ET2	: CTR -40 to 120° C [-40 to 248° F]	
ET3	: CTR -40 to 150° C [-40 to 302° F] OTR=CTR	
НА	: Accuracy (CNL&H) ≤ ±0.5% F.S.	
LOOM	: special cable length, replace "00" with total length in meters	
* Order	* Order Flat Force application surface with reference XFC205 .	

ORDERING INFO



NORTH AMERICA EUROPE ASIA

Measurement Specialties, Inc. Vibration Design Center 32 Journey - Suite 150 Aliso Viejo, CA 92656 United States USA Tel: 1-949-716-0877

Tel: 1-949-716-0877 Fax: 1 949 916 5677 Measurement Specialties
(Europe), Ltd.
26 Rue des Dames
78340 Les Clayes-Sous-Bois,
France

Tel: +33 (0) 130 79 33 00 Fax: +33 (0) 134 81 03 59

北京赛斯维测控技术有限公司 北京市朝阳区望京西路48号

金隅国际D座302

电话: +86 010 8477 5646 传真: +86 010 5894 9029 邮箱: <u>sales@sensorway.cn</u> http://www.sensorway.cn

The information in this sheet has been carefully reviewed and is believed to be accurate; however, no responsibility is assumed for inaccuracies. Furthermore, this information does not convey to the purchaser of such devices any license under the patent rights to the manufacturer. Measurement Specialties, Inc. reserves the right to make changes without further notice to any product herein. Measurement Specialties, Inc. makes no warranty, representation or guarantee regarding the suitability of its product for any particular purpose, nor does Measurement Specialties, Inc. assume any liability arising out of the application or use of any product or circuit and specifically disclaims any and all liability, including without limitation consequential or incidental damages. Typical parameters can and do vary in different applications. All operating parameters must be validated for each customer application by customer's technical experts. Measurement Specialties, Inc. does not convey any license under its patent rights nor the rights of others.