# SP3 Compact String Pot • 4..20mA / 0..10Vdc

Linear Position to 50 inches (1270 mm) User Selectable Ouput: 4–20 mA or 0–10Vdc 40-in. Electrical Cable • Free-Release Tolerant In Stock for Quick Delivery!

	Part No.	full stroke range	accuracy (% of f.s.)	cycle life
includes sensor & mounting bracket.	SP3-4	4.75 in (120 mm)	1.00%	2.5M cycles
	SP3-12	12.5 in (317 mm)	0.25%	500K cycles
	SP3-25	25 in (635 mm)	0.25%	500K cycles
	SP3-50	50 in (1270 mm)	0.25%	250K cycles

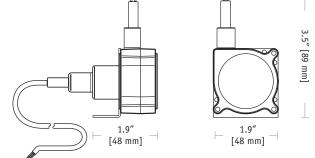
### **COMPLETE SPECIFICATIONS**

Full Stroke Range Options	0-4.75, 0-12.5, 0-25, 0-50 inches		
User Selectable Output Signal	420 mA (2-wire) / 010 Vdc		
Input Voltage, 420 mA option	8-40 VDC		
Input Voltage, 010 Vdc option	12-32 VDC		
Accuracy	$\pm 0.25$ to $\pm 1.00\%$ (see part no. above)		
Repeatability	$\pm$ 0.05% full stroke		
Resolution	essentially infinite		
Measuring Cable	0.019-in. dia. nylon-coated stainless steel		
Measuring Cable Tension	7 oz. (1,9 N) ±25%		
Maximum Cable Acceleration	15 g		
Enclosure Material	polycarbonate		
Sensor	plastic-hybrid precision potentiometer		
Electrical Connection 40-in	ich long, 24 guage shielded electical cable		
	5 oz. (w/o mounting bracket) max.		

### ENVIRONMENTAL

Enclosure	IP 50
Operating Temperature	0° to 160°F (-18° to 71°C)
Vibration	up to 10 g to 2000 Hz maximum

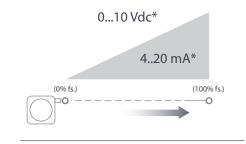




The SP3 from Celesco is a compact, economical stringpot that provides a user selectable 4-20 mA or 0-10 Vdc output signal. Simply install this sensor using the handy mounting bracket and connect the appropriate wires for the desired ouput.

The SP3 is constructed with a rugged, water resistant polycarbonate body that has been compactly designed for tight spaces and generous measuring cable misalignment. With 4 different ranges, the SP3 is a perfect solution for many applications from light industrial to OEM. Just like all of our other SP and SE models, the SP3 is in stock ready to ship.

#### Output Signal:



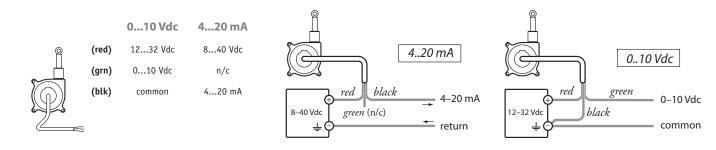
<sup>\*</sup>note: output signal endpoint tolerance

Output Signal	0% fs.	100% fs.
420 mA	4 – 4.25 mA	19.2 – 20 mA
010 Vdc	0 – .2 Vdc	9.5 – 10 Vdc

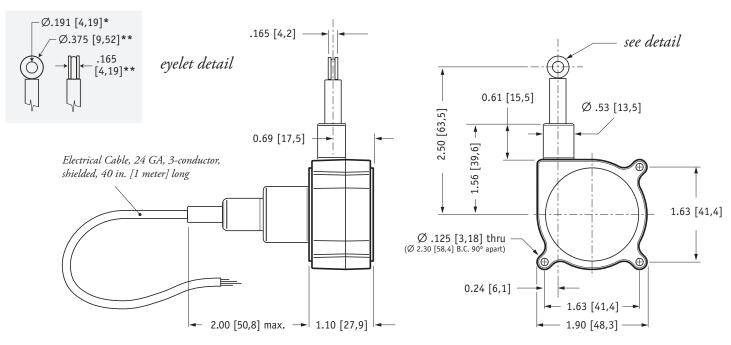
20630 Plummer Street • Chatsworth, CA 91311 tel: 800.423.5483 • +1.818.701.2750 • fax: +1.818.701.2799 measurement



## Electrical Connection:

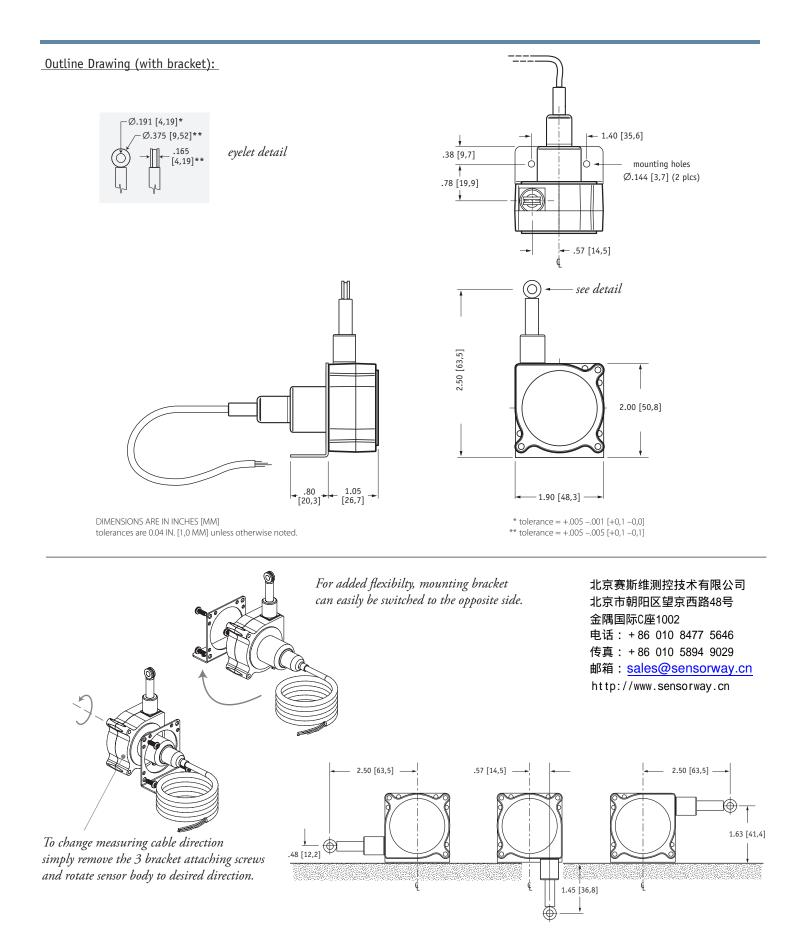


Outline Drawing (w/o bracket):



DIMENSIONS ARE IN INCHES [MM] tolerances are 0.04 IN. [1,0 MM] unless otherwise noted.

\* tolerance = +.005 -.001 [+0,1 -0,0] \*\* tolerance = +.005 -.005 [+0,1 -0,1]



version: 6.0 last updated: February 26, 2013

www.sensorway.cn • sales@sensorway.cn

SP3 | 3