



- Mountable with O-ring seal
- Stainless Steel wetted surfaces
- Amplified
- ASIC calibrated
- Absolute, sealed gage
- Cable option
- Analog output





DESCRIPTION

The U86B is a small profile, media compatible, piezoresistive silicon pressure sensor packaged in a 316L stainless steel housing and is designed for o-ring mounting. The sensing package utilizes silicone oil to transfer pressure from the 316L stainless steel diaphragm to the sensing element. The U86B is designed for high performance, low pressure applications. A custom ASIC is used for temperature compensation, offset correction, and provides an amplified output of 0.5 to 4.5V. CE approved and manufactured to TS16949 standards, this model may also come with a cable if desired. For a similar sensor without plastic housing, refer to the 86A. Or for a plastic threaded fitting, refer to the LM pressure transducer.

FEATURES

- Mountable with O-ring seal
- ±0.5% Accuracy
- ±2.0 Total Error Band
- Cable option

APPLICATIONS

- Urea level
- Urea pressure
- Air Brakes
- Corrosive fluid measurement for E&V applications

STANDARD RANGES

Range	psiA, psiS	Range	BarA, BarS
0 to 050	•	0 to 005	•
0 to 100	•	0 to 010	•
0 to 150	•	0 to 012	•
0 to 200	•	0 to 013	

Other pressure ranges available, please contact factory.





PERFORMANCE SPECIFICATIONS

Supply Voltage: 5V

PARAMETERS	MIN	TYP	MAX	UNITS	NOTES
Supply Voltage	4.75	5.00	5.25	V	
Supply Current			12.5	mA DC	
Ratiometric Output	0.5		4.5	V	1, 2
Accuracy (combined linearity, hysteresis & repeatability)	-0.5		0.5	%Span	3
Total Error Band	-2.0		2.0	%Span	4
Compensated Temperature	-7		+105	°C	
Operating Temperature	-7		+105	°C	
Storage Temperature	-40		+125	°C	
Insulation Resistance (500Vdc)	10			MΩ	5
Reverse Voltage			16	V	
Overvoltage Protection			16	V	
Short Circuit Protection		Continuous			
Output Noise @ 1kHZ		13		mV	
Response Time (10% to 90%)		1.0		ms	
Long Term Stability	-0.15		0.15	%Span/Year	
Output Load	$47 \pm 10\% \text{ K}\Omega$ resistor parallel with 0.01uF capacitor to return				
Diagnostics Ability	Sensor Conne Sensor Short (EEPROM Integrity – Lower Rail Sensor Connection Check – Lower Rail Sensor Short Check – Upper Rail Power Loss Detection – Upper Rail			

Notes

- 1. Ratiometric to supply voltage.
- This product can be configured for custom OEM requirements. Contact factory for different transfer functions and output clipping. See Chart B.
- 3. Best fit straight line.
- 4. TEB includes all accuracy errors, thermal errors, span and zero tolerances over the compensated temperature range. See Chart A.
- 5. Between sensor body to any pins of connector.

ENVIRONMENTAL SPECIFICATIONS

PARAMETERS	MIN	TYP	MAX	UNITS	NOTES
Pressure Overload			2X	Rated	6
Pressure Burst			3X	Rated	7
Pressure Cycle	1M			Cycles	

Port: 316/316L ST STL

Material Sealing: FKM Fluoroelastomer 70 (O-Ring)

Housing: PA66 + 30%GF

Notes

- 6. The maximum pressure that can be applied without changing the transducer's performance or accuracy.
- 7. The maximum pressure that can be applied to a transducer without rupture of either the sensing element or transducer.





Agency Approvals

Performance Criteria: Output Change < 2.0% Span

IEC61000-4-2 Electrostatic Discharge Immunity: 8kV Contact / 15kV Air; Discharge Rate: 5s ~ 10s

IEC61000-4-3 EM Field Immunity: 30V/m, 1kHz 80% Modulation, 80 ~ 1000MHz

IEC61000-4-6 Conducted Immunity: Level 2, 3V/130dB, 150KHz ~ 80MHz, 2s Dwell, Clamp Injection

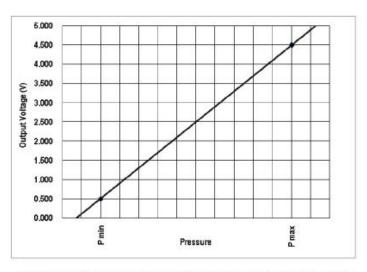
IEC55022 Emission: 5Vdc, 150KHz - 3.2GHz, Antenna 1M

ISO11452-4 BCI: Level 4: 50 KHz - 400MHz

Recommended bolt installation torque is 2.7 ± 0.3Nm using M4.

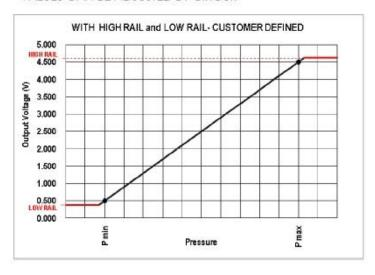
CHARTS

CHART A. PRESSURE TRANSFER FUNCTION, Supply=5V



OUTPUT VOLTAGE = $\frac{80\% \times \text{Supply V}}{\text{Pmax-Pmin}} \times (\text{Pressure applied -Pmin}) + 0.500$

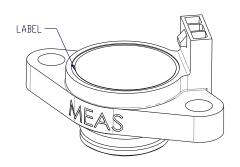
CHART B, OEM CUSTOM CALIBRATION, HIGH / LOW RAIL VALUES CAN BE ADJUSTED BY CIRCUIT

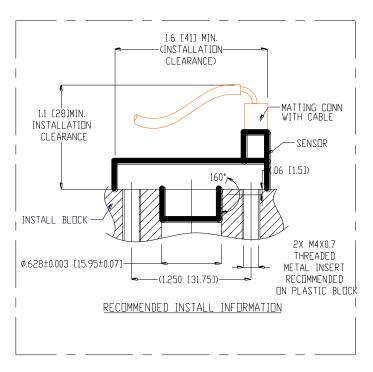


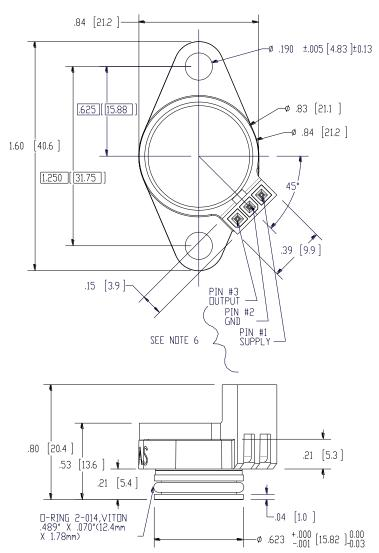


DIMENSIONS

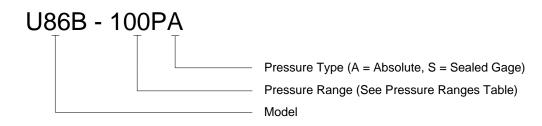
DIMENSIONS ARE IN INCHES [mm]





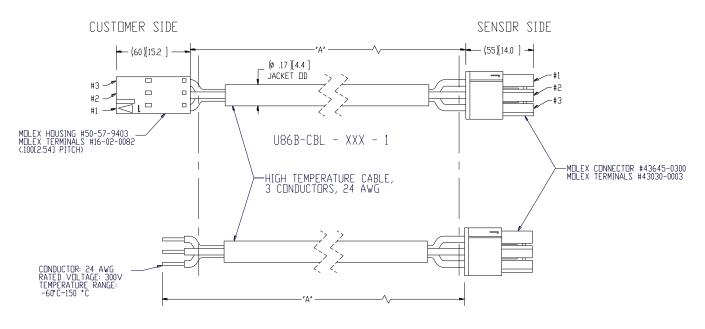


ORDERING INFORMATION



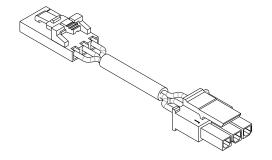


CABLE DIMENSIONS

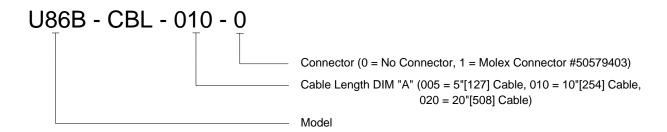




CUSTOMER&SENSOR SIDE			
POS NO	COLOR	FUNCTION	
1	RED	SUPPLY	
2	BLACK	GND	
3	BLUE	DUTPUT	



CABLE ORDERING INFORMATION



U86B Urea Dosing



NORTH AMERICA

Measurement Specialties 45738 Northport Loop West Fremont, CA 94538 Tel: 1-800-767-1888

Fax: 1-510-498-1578

EUROPE

Measurement Specialties (Europe), Ltd. 26 Rue des Dames 78340 Les Clayes-sous-Bois, France

Tel: +33 (0) 130 79 33 00 Fax: +33 (0) 134 81 03 59

ASIA

北京赛斯维测控技术有限公司 北京市朝阳区望京西路48号 金隅国际C座1002

电话: +86 010 8477 5646 传真: +86 010 5894 9029 邮箱: <u>sales@sensorway.cn</u> http://www.sensorway.cn

The information in this sheet has been carefully reviewed and is believed to be accurate; however, no responsibility is assumed for inaccuracies. Furthermore, this information does not convey to the purchaser of such devices any license under the patent rights to the manufacturer. Measurement Specialties, Inc. reserves the right to make changes without further notice to any product herein. Measurement Specialties, Inc. makes no warranty, representation or guarantee regarding the suitability of its product for any particular purpose, nor does Measurement Specialties, Inc. assume any liability arising out of the application or use of any product or circuit and specifically disclaims any and all liability, including without limitation consequential or incidental damages. Typical parameters can and do vary in different applications. All operating parameters must be validated for each customer application by customer's technical experts. Measurement Specialties, Inc. does not convey any license under its patent rights nor the rights of others.