





- Ranges from 2000 to 7000 bar
- Stainless steel
- Robust for Fatigue testing
- High level output in option
- For static and dynamic applications
- Linearity up to ±0.3% F.S.

DESCRIPTION

The **P125** is a high pressure transducer designed for to measure static and dynamic pressure up to 7 000 bar (600 kpsi). The mechanical design and a stainless steel construction allow the sensor to withstand most aggressive liquids and fatigue testing.

The sensing element is fitted with a temperature compensated Wheatstone bridge equipped with thin strain gauges. MEAS offers amplified analogue versions to obtain 0.5-4.5V, 0-5V and 4-20mA.

For miniature with flush diaphragm designs, the model **XPM6** can measure up to 1 000 bar (15 kpsi)

With many years of experience as a designer and manufacturer of sensors, Measurement Specialties, Inc. has the expertise to customize and/or design sensors for specific uses and testing environments. To meet your needs we also offer complete turnkey systems. Our conditioning electronics can power the sensor, amplify the electronic signal, and display the data digitally. A turnkey measurement system arrives with matched components, formatted, calibrated and ready for your immediate use.

CARACTERISTIQUES

APPLICATIONS

- M16x1.5 thread for high pressure junction
- Analogue Tension and Current outputs
- For Static and Dynamic Applications
- Burst pressure test benches
- Pressure amplifier equipment
- Tube testing

Full Scale (FS)		Pressure Reference	Combined Linearity & Hysteresis		
Bar	psi	Gauge	(%FS)		
2k	30k	•	±0.5%		
4k	60k	•	±0.5%		
7k	100K	•	±0.5%		
ETENDUES DE I	MESURE				



TEMPERATURE CHARACTERISTICS

Full Scale (FS)		Operating Temperature Range (OTR)		•	d Temperature e (CTR)	ZeroShift in CTR	Sensitivity Shift in CTR
Bar	psi	Celcius	Farenheit	Celcius	Farenheit	/50°C	/50°C
2k	30k	-20 to 80°C	0 to 170°F	0 to 60°C	32 to 140°F	< ±2%FS	< ±3%
4k	60k	I	1			1	
7k	100K	1	1			1	

MECANICAL CHARACTERISTICS

Full Scale (FS)		Pressu	re limit	Tightening Torque		
Bar	psi	Without damage	Without destruction	N.m	lbf.in	
2k	30k	1,5x FS	3x FS	30	265	
4k	60k	1,5x FS	3x FS	30	265	
7k	100K	1,2x FS	2x FS	45	400	

Notes

- 1. Material: Body in stainless steel; housing in aluminium alloy.
- 2. Protection Index: IP65 with cable gland, IP50 with connector output
- 3. Electrical Termination: cable gland with Ø5 mm shielded cable with 4 wires, standard length 2.0 m [6.6 ft]



ELECTRICAL CHARACTERISTICS (All values are typical at temperature 20±1°C)

NON AMPLIFIED VERSION

Full Scale (FS)		Frequency	Power supply	Full Scale Output	Offset	Input Impedance	Output Impédance
Bar	Psi	resonnance	,	(FSO)		Ze	Zs
2k	30k	TBD	10 Vdc	20 mV	< ±10mV	1500 Ω	500 Ω
4k	60k	TBD	I	1	1	1500 Ω	500 Ω
7k	1K	TBD	I	1	1	1000Ω	$500~\Omega$

Note

AMPLIFIED VERSION A1

Full Span (FS)		Bandwidth	Power supply	Full Scale Output ¹	Offset	Consumption	Output Impédance
Bar	Psi			(FSO)			Zs²
All rar	nges	3 kHz	10 to 30 Vdc	4 ±0.2V	0.5 ±0.2V	25 mA	1 000 Ω

AMPLIFIED VERSION A2

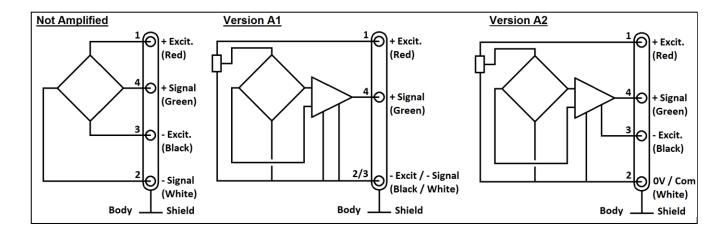
Full Span (FS)		Bandwidth	Power supply	Full Scale Output ¹	Offset	Consumption	Output Impédance
Bar	Psi			(FSO)			Zs ²
All rar	nges	3 kHz	±12 to ±18 Vdc	5 ±0.25V	±0.25V	25 mA	1 000 Ω

AMPLIFIED VERSION A3⁴

Full Span (FS)		Bandwidth	Power supply	Full Scale Output	Offset	Consumption	Output Impédance
Bar	Psi			(FSO)			Zs
All rar	nges	3 KHz	10 to 26 Vdc	16 ±0.3mA	4 ±0.3mA	Up o 20 mA	-

Notes

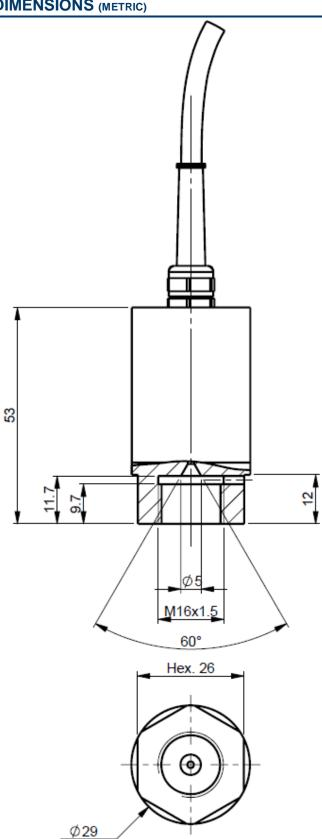
- 1. Standard output signal, custom outputs available on request.
- 2. Output impedance standard, available <100 Ω on request.
- 3. Insulation under 50Vdc ≥100MΩ
- 4. A3 current output is a two wires version
- 5. CE conformance according to EN 61010-1, EN 50081-1, EN 50082-1.

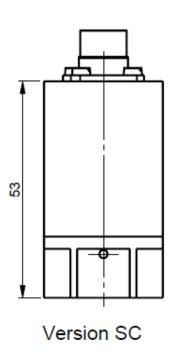


^{1.} Output impedance standard, available <100 Ω on request.



DIMENSIONS (METRIC)







OPTIONS

A1: Unipolar Tension power; 0,5-4,5V output

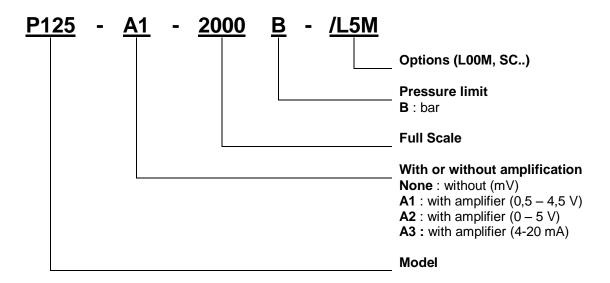
A2: Bipolar Tension power; 0-5V output

A3: Unipolar Tension power; 4-20mA output

SC: Connector output, mating plug Jaeger ref. 4b 533 801 supplied

L00M: special cable length, replace "00" with total length in meters

ORDERING INFORMATION



NORTH AMERICA

EUROPE

ASIE

Measurement Specialties, Inc.
Vibration Design Center
32 Journey - Suite 150
Aliso Viejo, CA 92656
United States USA

Tel: 1-949-716-0877

Measurement Specialties (Europe), Ltd. 26 Rue des Dames 78340 Les Clayes-Sous-Bois, France

Tel: +33 (0) 130 79 33 00

北京赛斯维测控技术有限公司 北京市朝阳区望京西路48号

金隅国际D座302

电话: +86 010 8477 5646 传真: +86 010 5894 9029 邮箱: <u>sales@sensorway.cn</u>

http://www.sensorway.cn

The information in this sheet has been carefully reviewed and is believed to be accurate; however, no responsibility is assumed for inaccuracies. Furthermore, this information does not convey to the purchaser of such devices any license under the patent rights to the manufacturer. Measurement Specialties, Inc. reserves the right to make changes without further notice to any product herein. Measurement Specialties, Inc. makes no warranty, representation or guarantee regarding the suitability of its product for any particular purpose, nor does Measurement Specialties, Inc. assume any liability arising out of the application or use of any product or circuit and specifically disclaims any and all liability, including without limitation consequential or incidental damages. Typical parameters can and do vary in different applications. All operating parameters must be validated for each customer application by customer's technical experts. Measurement Specialties, Inc. does not convey any license under its patent rights nor the rights of others.