



0-500 N to 0-10kN [0-100lbf to 0-2klbf]

- Tension and/or Compression
- High Stiffness
- For Static and Dynamic Applications
- Threaded Male Mechanical Fitting
- Strain Relief Spring

DESCRIPTION

The XFTC301 series has been specifically developed to measure tension and compression in static and dynamic applications. The miniature size facilitates testing where space is at premium.

The sensing element is fitted with a fully temperature compensated Wheatstone bridge equipped with high stability micro-machined silicon strain gages. The use of silicon strain gages optimizes the load cell's performance at low ranges and frequencies. A strain relief spring strengthens the cable output. With two threaded male studs, the XFTC301 is easily installed in industrial or OEM applications.

With many years of experience as a designer and manufacturer of sensors, Measurement Specialties, Inc. often works with customers to design or customize sensors for specific uses and testing environments. To meet your needs we also offer complete turnkey systems. The matched components (sensor, power, amplifier and digital display) are formatted, calibrated and ready for immediate use.

FEATURES

APPLICATIONS

- Very small size
- Aluminum and stainless steel version
- For static and dynamic applications
- Other threads in option

- Micro mechanic equipment
- Robotics and effectors
- Laboratory
- Spring testing device

STANDARD RANGES

| F.S. Ranges in N | 500 - 1k | 2k | 5k – 10k |
|---------------------|---|---------------------|--|
| F.S. Ranges in lbf | 100 - 200 | 400 | 1k – 2k |
| Stiffness in N/m | 3x10 ⁷ | 1x10 ⁸ | 2x10 ⁹ to 4x10 ⁹ |
| Stiffness in lbf/ft | 2.10x10 ⁶ to 4.1x10 ⁶ | 6.9x10 ⁶ | 1.4x10 ⁸ to 2.7x10 ⁸ |
| Materials | Aluminum Alloy | Stainless Steel | |



PERFORMANCE SPECIFICATIONS

Ambient Temperature: 20±1° C (unless otherwise specified)

| PARAMETERS | |
|-------------------------------------|--|
| Operating Temperature Range (OTR) | -40 to 120°C [-40 to 248°F] |
| Compensated Temperature Range (CTR) | 0 to 60° C [32 to 140° F] |
| Zero Shift in CTR | <2% F.S. / 50°C [100 °F] |
| Sensitivity Shift in CTR | <2% of reading / 50°C [100°F] |
| Range (F.S.) | 0-500N to 0-10kN [0-100lbf to 0-2klbf] |
| Over-Range | |
| Without Damage | 2 x F.S. |
| Without Destruction | 3 x F.S. |
| Accuracy | |
| Linearity | ≤±0.5% F.S. |
| Hysteresis | ≤±0.5% F.S. |

Electrical Characteristics

| Model | XFTC301 |
|-----------------------------|--------------------------------------|
| Supply Outage | 10Vdc |
| F.S. Output | ±100mV, ±50mV for 500N; 100lbf Model |
| Zero Offset | <±10mV |
| Input Impedance/Consumption | 1000 to 3000Ω |
| Output Impedance | 500 to 1000Ω |
| Insulation under 50Vdc | ≥100MΩ |

Notes

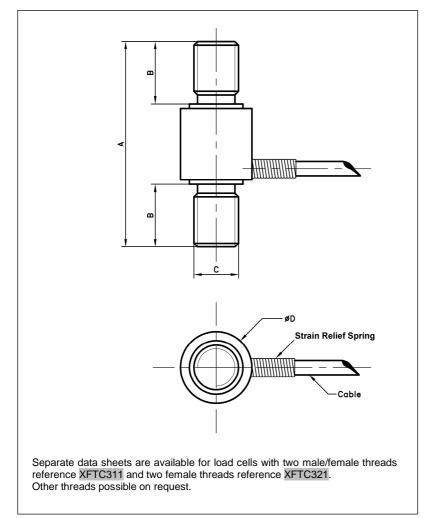
1. Shielded cable with 4 Teflon wires (AWG36/28), standard length 2m [6.5 ft] with strain relief spring

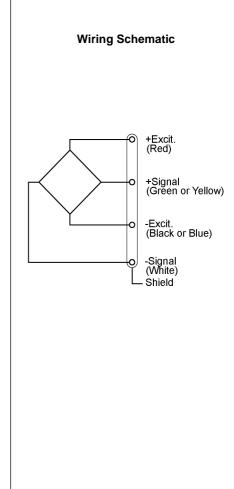
2. Material: Body in stainless steel or aluminum alloy depending on F.S., ; Two male threads M5 or [10-32 UNF], M10 or [3/8-24 UNF] depending on F.S. (metric thread is standard)

3. Protection Index: IP50 (other levels available on request)



DIMENSIONS & WIRING SCHEMATIC (IN METRIC AND IMPERIAL)





Dimensions in mm [inch]

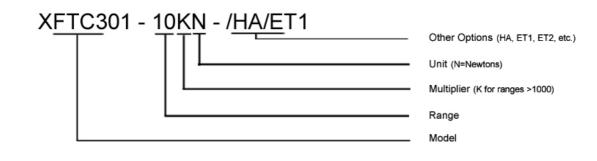
| Full Scale Range in N in [lbf] | 500 – 1000 [100 – 200] | 2000 [400] | 5000 – 10000 [1000 – 2000] |
|-----------------------------------|--|---------------------|--|
| A | 36 [1.42] | | 46 [1.81] |
| В | 12.5 [0.49] | | 14 [0.55] |
| C (Thread) | M5 | | M10 |
| ØD | 10 [0.39] | | 16 [0.63] |
| Material | Aluminum Alloy | Stainless Steel | |
| Stiffness in N/m | 3x10 ⁷ | 1x10 ⁸ | 2x10 ⁹ to 4x10 ⁹ |
| Stiffness in lbf/ft | 2.10 ⁶ to 4.1x10 ⁶ | 6.9x10 ⁶ | 1.4x10 ⁸ to 2.7x10 ⁸ |



OPTIONS

| ET1 | : CTR -20 to 100° C [-4 to 212°F] |
|-------|---|
| ET2 | : CTR -40 to 120° C [-40 to 248°F] |
| ET3 | : CTR -40 to 150° C [-40 to 302°F] OTR=CTR |
| HA | : Accuracy (CNL&H) ±0.5% F.S. |
| LC"x" | : Additional cable length to standard length (in m) (Note : "X" = Custom value) |

ORDERING INFO



NORTH AMERICA

Measurement Specialties, Inc. 1000 Lucas Way Hampton, VA 23666 USA Tel: 1-757-766-1500 Fax: 1-757-766-4297 pvg.cs.amer@meas-spec.com

EUROPE

Measurement Specialties

(Europe), Ltd.

26 Rue des Dames

78340 Les Clayes-Sous-Bois,

France

Tel: +33 (0) 130 79 33 00

Fax: +33 (0) 134 81 03 59

pfg.cs.emea@meas-spec.com

ASIA

北京赛斯维测控技术有限公司 北京市朝阳区望京西路48号 金隅国际C座1002 电话: +86 010 8477 5646 传真: +86 010 5894 9029 邮箱: <u>sales@sensorway.cn</u> http://www.sensorway.cn

The information in this sheet has been carefully reviewed and is believed to be accurate; however, no responsibility is assumed for inaccuracies. Furthermore, this information does not convey to the purchaser of such devices any license under the patent rights to the manufacturer. Measurement Specialties, Inc. reserves the right to make changes without further notice to any product herein. Measurement Specialties, Inc. makes no warranty, representation or guarantee regarding the suitability of its product for any particular purpose, nor does Measurement Specialties, Inc. assume any liability arising out of the application or use of any product or circuit and specifically disclaims any and all liability, including without limitation consequential or incidental damages. Typical parameters can and do vary in different applications. All operating parameters must be validated for each customer application by customer's technical experts. Measurement Specialties, Inc. does not convey any license under its patent rights nor the rights of others.